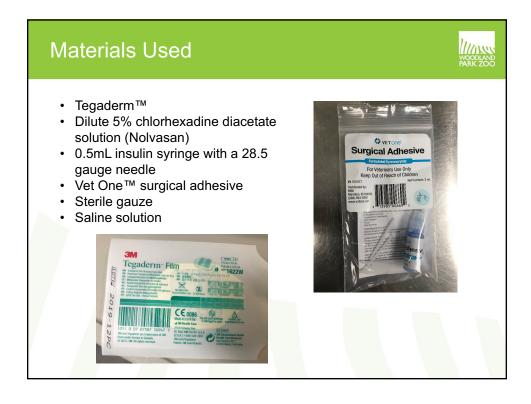


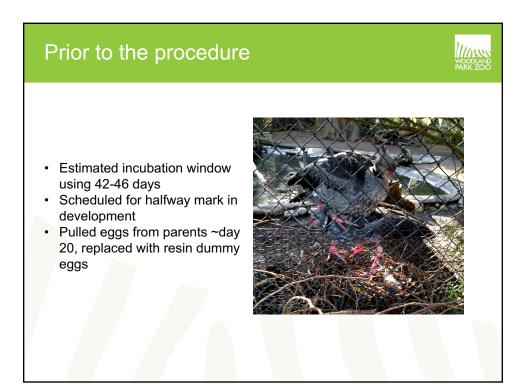
Why in ovo sexing?

- Limited amount of space and resources available
- Better planning regarding placement and management
- There is a need for facilities to try same sex and bachelor groups

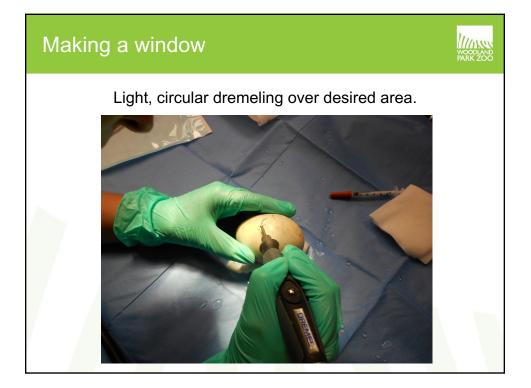






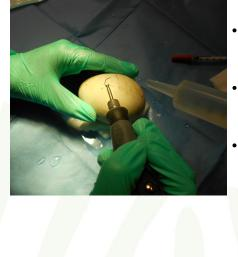


<section-header><section-header><list-item><list-item><list-item><list-item><list-item>

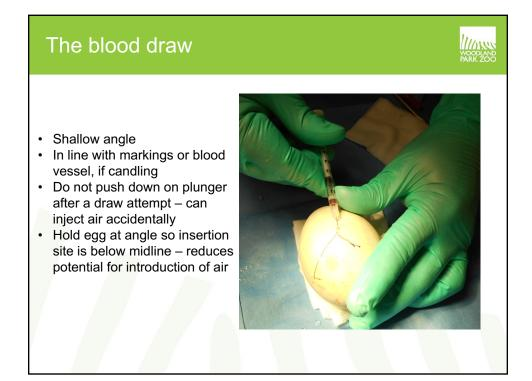


Making a window





- Saline solution to rinse away debris and prevent overheating
- Stop once through cuticle, taking care not to rupture membranes
- Hole just needs to be slightly larger than the needle (~2mm) – take into account that the blood is drawn at an angle



Preparing the sample VIOODLAND PARK ZOO Don't be greedy! PermaCode" • Pure blood is great, but pink, blood-tinged fluid provides crested fireback 18-10 Bird ID Eacy 18-0 Nocelland Partito plenty of DNA 331866 • Just need a drop nimal Genetics Inc. • For screamers, drew ~.03cc • Submitted to Avian Biotech in Florida



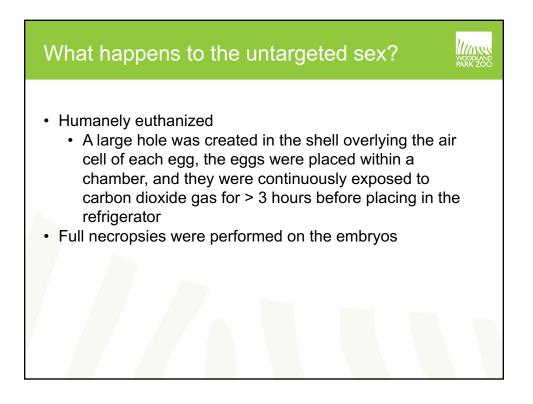
Patching things up

Cut Tegaderm[™] to size and apply to blood draw site, keeping potential air cell drawdown and where the chick will potentially externally pip in mind.



Patching things up 110xer • Artificial incubation to avoid puncturing and introduction of harmful bacteria • Rcom Max20 36.9°C/98.4°F • • 60% relative humidity Hand-turned 3-5x/day • • Returned to parents once vocalizing/internally pipped









Recommended Resources Dutton, C. J. and A. Tieber. A modified protocol for sex identification of in ovo avian embryos and its application as a management tool for endangered species conservation programs. Journal of Zoo and Wildlife Medicine 32,176-180 (2001). Jensen, T., Mace, M. & Durrant, B. Sexing of mid-incubation avian embryos as a management tool for zoological breeding programs. Zoo Biology 31, 694-704 (2011).

Kjelland, M. E., Blue-Mclendon, A. & Kraemer, D. Determining air cell location and embryo development in opaque shelled eggs. Avian Biology Research 5, 99–102 (2012).

